TEB Manager's Meeting ROTHORITY

AIR LAND RAIL SEA

November 2023



November 2023



TEB – Monthly Statistics
Airport Manager
Maria Sheridan

TEB OCTOBER 2023 Statistics



Presented at the NOVEMBER 2023 – Airport Manger's Meeting

	2023	2022	% Change
Month A/C Ops	15,955	15,671	2 %
Month Jet Ops	13,697	13,338	3 %
YTD A/C Ops	140,508	136,568	3 %
Fuel (gals)	5,461,960	5,163,911	6 %
YTD Fuel	47,551,022	46,313,570	3 %
Int'l Arrivals	781	842	-7 %
YTD Int'l Arr.	7,513	7,365	2 %

Highest Activity Day: 683 – Thursday, October 5th

Day(s) w/ Ops Over Over 600: 7

November 2023



Airport Operations Update
Manager, Airport Operations & Security
Scott Marsh

Airport Operations – Project Update

FAA Annual Certification Inspection

Conducted Oct 23 – 25, 2023



Airport Operations – Airfield Construction Project Update

FAA Construction – Updated Schedule is April 15, 2024, start

- > RWY 01 VASI upgraded to PAPI
- Power Distribution Upgrades to:
- RWY 01 VASI/PAPI
- RWY 01 REILs
- RWY 06 GS
- RWY 06 LOC
- RWY 24 PAPI
- ASOS



Airport Operations – Construction Project Update

FAA Control Tower

- Continuing as scheduled
- Fall 2024 full-service commissioning

2024 Construction Projects

- Runway 1/19 Rehabilitation
 - Mill and Pave, Upgrade Lighting Systems to LED
- Rehabilitation of Stormwater Drainage Systems
 - Multiple locations around the airport, airside and landside
- AIRPORT CLOSURES due to construction plan for 12-hour duration (Sundays 0000L 1200L)
 - Between July 6, 2024, and Sept. 1, 2024
 - 5 7 work periods, late September, 1 additional 12-hour closure for final runway markings application



High Traffic Volume Outlook Nov/Dec/Jan

November Events

Daylight Savings Ends – Nov. 5

Veterans Day – Nov. 11

<u>Thanksgiving Day – Nov. 23</u>

NYC Tree Lighting – Nov. 29

December Events

Hanukkah – Dec. 7 – 15

<u>Christmas Day – Dec. 25</u>

January Events

New Years Day – Jan 1

<u>Martin Luther King Day – Jan 15</u>



Airport Security Update

- ➤ Community Watch Audit Update
- ➤ Operations Security Update
- ➤ Enhanced Security Level due to Mid-East war activities
- ➤ Potential for Demonstrations today, Nov. 8th



November 2023



Winter Weather Season Preparation

Brandon A'Hara



Winter 2023 – 2024 Summary

through November 6, 2023



Overview 2023-2024

- Snow Events
- Freezing Rain Events
 0
- Total Precipitation Events
- Snow Total YTD 0.00 inches
- Total Liquid Chemical
 0 gallons
- Total Solid Chemical
 0 tons
- > Total Sand 0 yards



2023-2024 Event Summary

Date of Event [Duration]	Precipitation	Runway & Airport Closures	Total Time Closed	Treatment	Comments

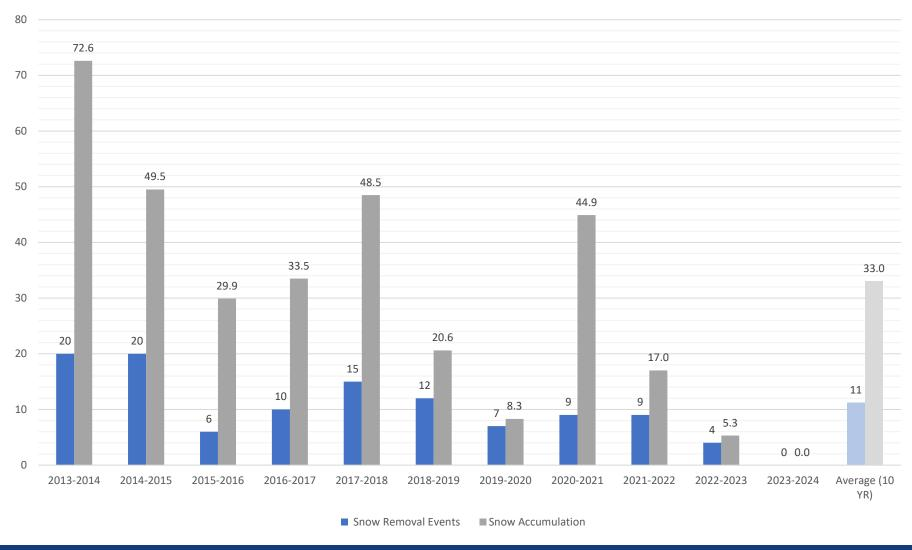


10-Year Comparison

Snow Season	Snow Removal Events	Snow Accumulation
2013-2014	20	72.6
2014-2015	20	49.5
2015-2016	6	29.9
2016-2017	10	33.5
2017-2018	15	48.5
2018-2019	12	20.6
2019-2020	7	8.3
2020-2021	9	44.9
2021-2022	9	17.0
2022-2023	4	5.3
2023-2024	0	0.0
Average (10 YR)	11	33.0



Comparison



November 2023



ATCT – FAA Update Marina LeBron/Matthew Petersen


November 2023



Wildlife Management Update

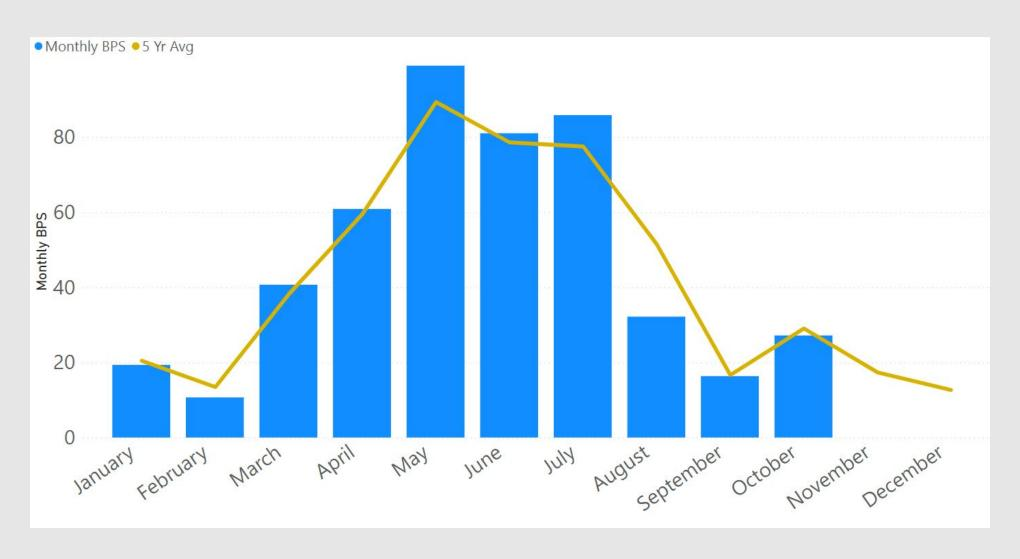
Terri Riotto – USDA





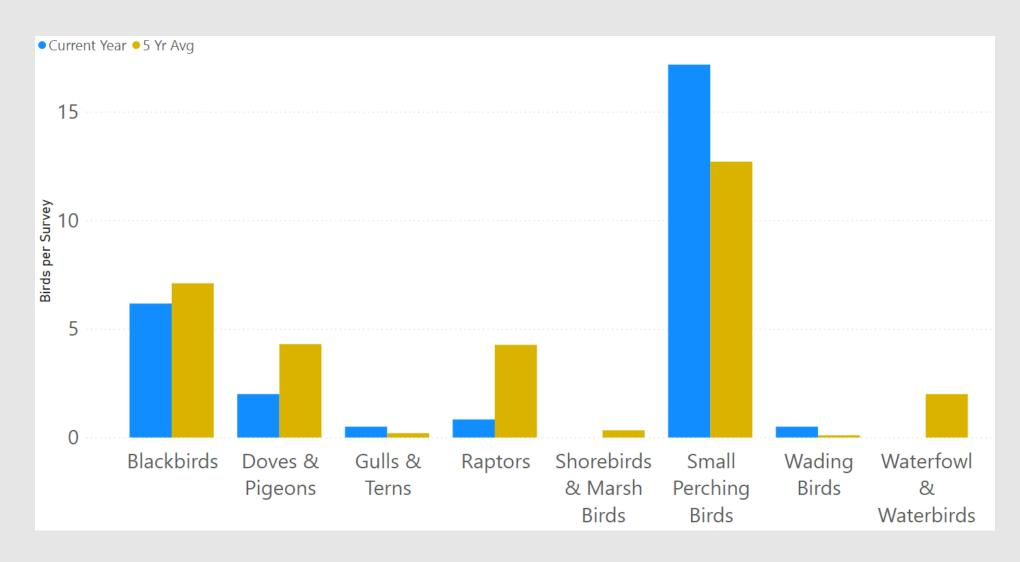


Average Number of Birds Observed per Survey



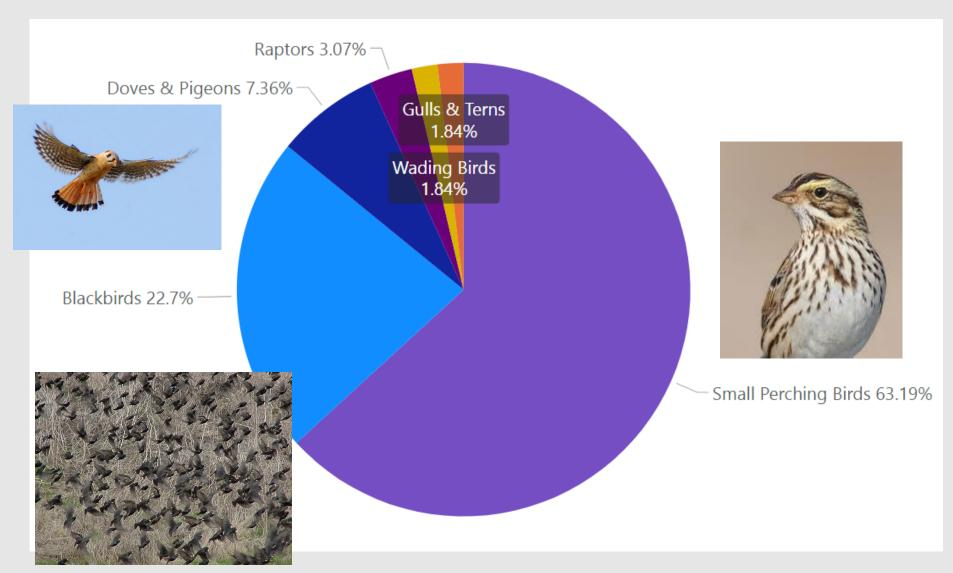


Average Number of Birds per Guild Observed per Survey



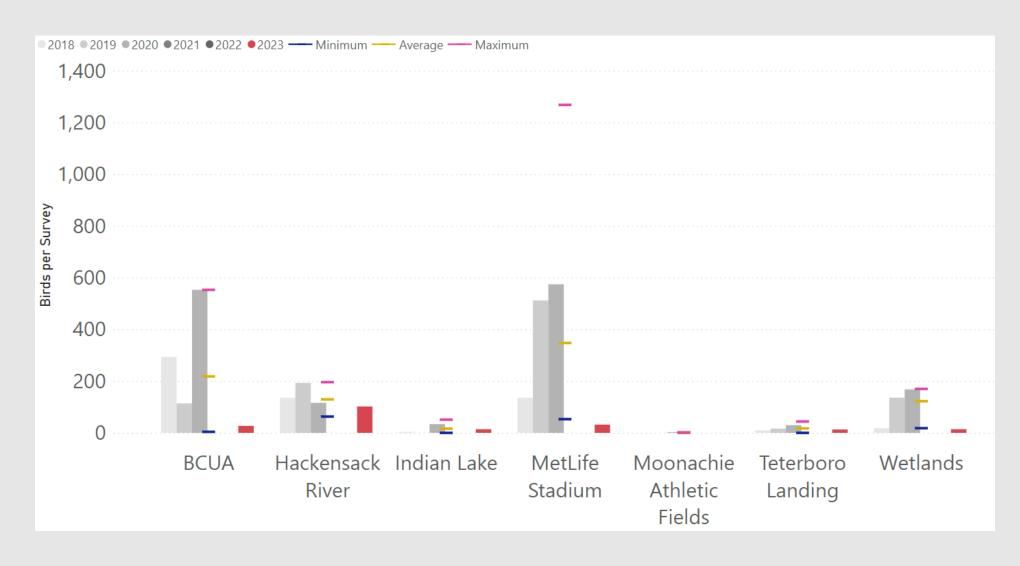


On-Airport Observations by Guild





Off-Airport Observations





Raptor Relocations

Month	Species	Number trapped and relocated	
January	American kestrel	1	
	Red-tailed hawk	1	
March	American kestrel	7	
	Red-tailed hawk		
April	American kestrel	29	8
	Red-tailed hawk		
May	Red-tailed hawk		
July	American kestrel	7	
August	American kestrel	14	
	Red-tailed hawk	1	
September	American kestrel	65	
October	American kestrel	13	
	Cooper's hawk	2	
	Red-tailed hawk	2	
	Merlin	1	
YTD Total		146	



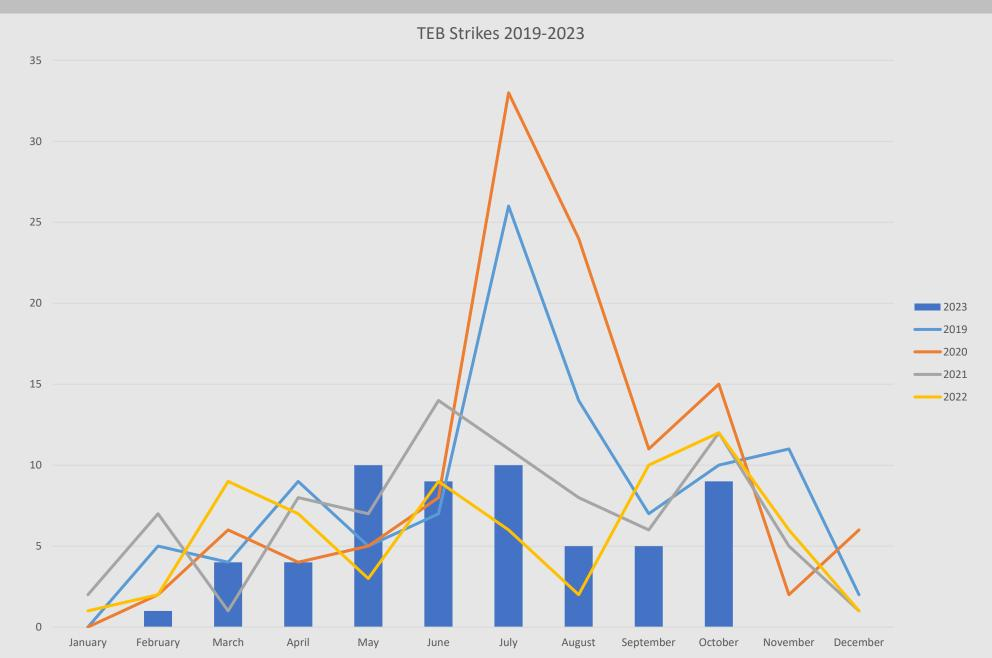
October Wildlife Strikes

Species	Strikes	Comments
American kestrel	1	
Great blue heron	1	
Green-winged teal	1	
Merlin	1	
Mourning dove	1	
Savannah sparrow	3	
Unknown bird	1	No snarge collected
Total	9	





United States Department of Agriculture



November 2023



TEB Noise Office Update Gabe Andino



Noise Complaints October 2023

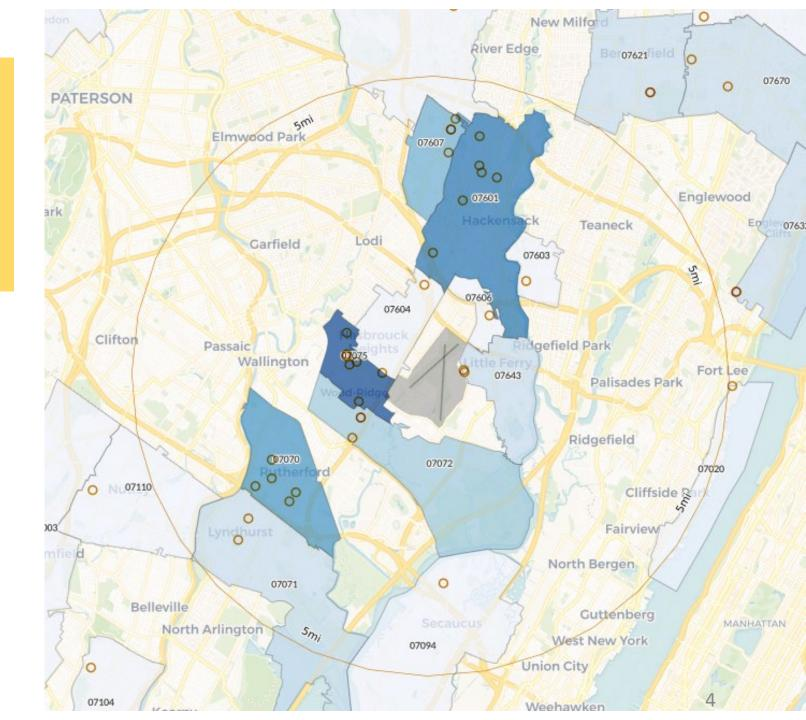
October 2023:

- 68% of complaints received related to arrivals
- 59% of complaints submitted via complaint webform
- 83% of complaints submitted by 2 complainants

	2023		2022	
	Complaints	Callers	Complaints	Callers
October Complaints All Hours	5,744	123	6,092	128
YTD Complaints All Hours	59,004	660	66,968	1,107
October Complaints 10:00 PM - 7:00 AM	513	59	532	46
YTD Complaints 10:00 PM - 7:00 AM	6,068	246	7,769	305

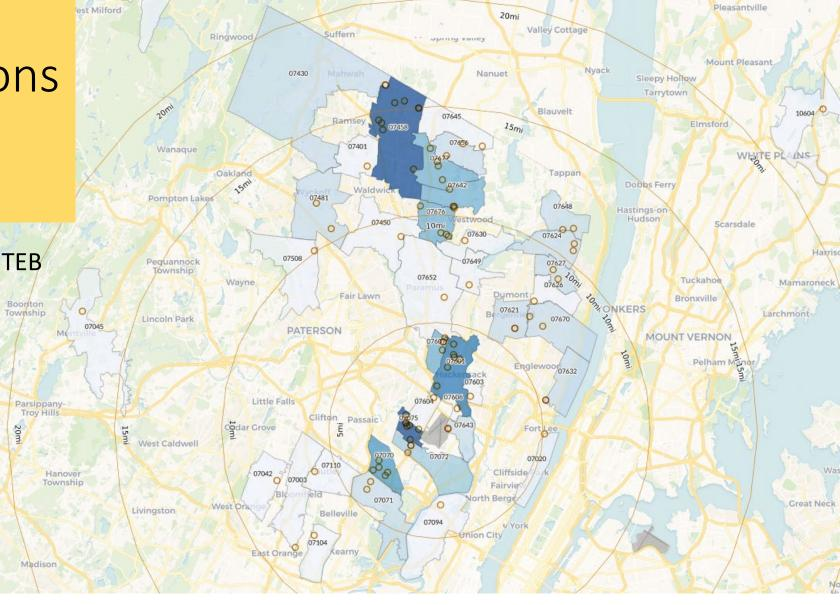
Complaint Locations October 2023

Households within a 5-mile radius of TEB



Complaint Locations October 2023

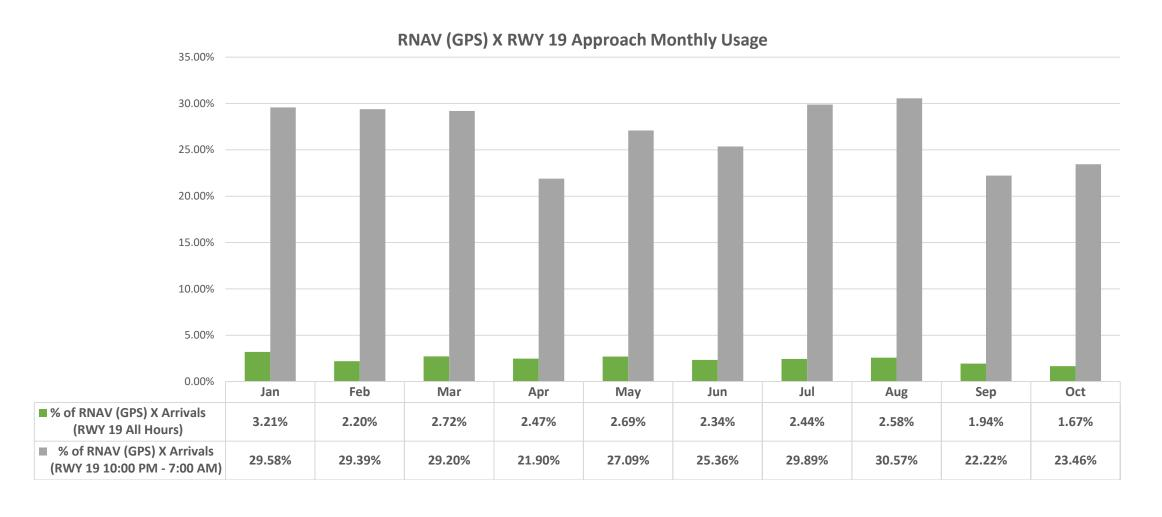
Households within a 20-mile radius of TEB



October Noise Violations

Violation Level	October 2023	YTD 2023	October 2022	YTD 2022
First	9	56	4	38
Second	1	2	1	3
Third	0	0	0	0
Warning	3	23	5	19

Runway 19 Offset Approach





OPEN DISCUSSION

November 2023



<u>UPCOMING MEETINGS</u>

Manager's Meeting – December 13 – 10:30AM – Virtual

Thank You!

