# TEB Manager's Meeting ROTHORITY

**AIR LAND RAIL SEA** 

May 2024



May 2024



TEB – Monthly Statistics
Interim Airport Manager
Scott Marsh

### **TEB APRIL 2024 Statistics**



Presented at the MAY 2024 – Airport Manger's Meeting

2024

	2024	2023	% Change
<b>Month A/C Ops</b>	14,454	14,318	1 %
<b>Month Jet Ops</b>	12,683	12,471	2 %
YTD A/C Ops	52,040	51,776	1 %
Fuel (gals)	5,089,804	4,876,387	4 %
YTD Fuel	19,153,225	18,354,715	4 %
Int'l Arrivals	701	835	-16 %
YTD Int'l Arr.	3,006	2,923	3 %

Highest Activity Day: 609 – Thursday, April 25<sup>th</sup>

Day(s) w/ Ops Over Over 500: 13 Ave. Daily Ops: 482

2022

May 2024



## Airport Operations Update

Scott Marsh

## **TEB Manager's Meeting – May 2024**

Airport Operations – Airfield Construction Project Update

#### **FAA Construction**

- > RWY 01 VASI upgraded to PAPI
- Power Distribution Upgrades to:
- RWY 01 VASI/PAPI
- RWY 01 REILs
- RWY 06 GS
- RWY 06 LOC
- RWY 24 PAPI
- ASOS

#### FAA – RWY 06 ILS planned outage

Scheduled May 5 (Sunday) – 17 (Friday), 2024



## **TEB Manager's Meeting – May 2024**

Airport Operations – Construction Project Update

#### **2024 Construction Projects**

- Runway 1/19 Rehabilitation
  - Mill and Pave, Upgrade Lighting Systems to LED
  - Primary hours of work overnight (5% of aircraft flights) and weekends
- Rehabilitation of Stormwater Drainage Systems
  - Multiple locations around the airport, airside and landside
- AIRPORT CLOSURES due to construction plan for 12-hour duration (Sundays 0000L 1200L)
  - Between July 6, 2024, and Sept. 1, 2024
  - 5 7 work periods, late September, 1 additional 12-hour closure for final runway markings application

#### **FAA Control Tower**

- Continuing as scheduled
- Fall 2024 full-service commissioning



## **TEB Manager's Meeting – May 2024**

High Traffic Volume Outlook:

```
May Events
```

Kentucky Derby - May 4

Mothers Day – May 12

College Completions and Graduations – May 11 - 19

Preakness – May 18

Memorial Day – May 27

#### **June Events**

Belmont Stakes - June 8

Tony Awards – June 16

<u>US Open Golf in Pinehurst, NC – June 10 – 16</u>

July 4th Departures – June 28

#### **July Events**

July 4th Holiday – July 4



# **TEB Manager's Meeting – May 2024**

Airport Security Update

- ➤ Community Watch Audit Update
- ➤ Operations Security Update
- ➤ Enhanced Security Level due to Mid-East war activities



May 2024



# ATCT – FAA Update Matthew Petersen/Marina LeBron

May 2024



Wildlife Management Update

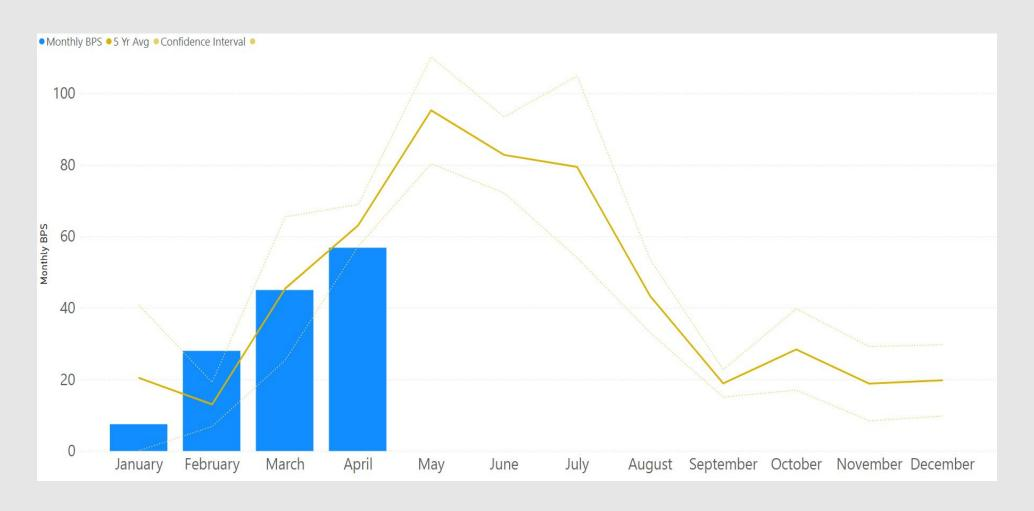
Terri Riotto – USDA





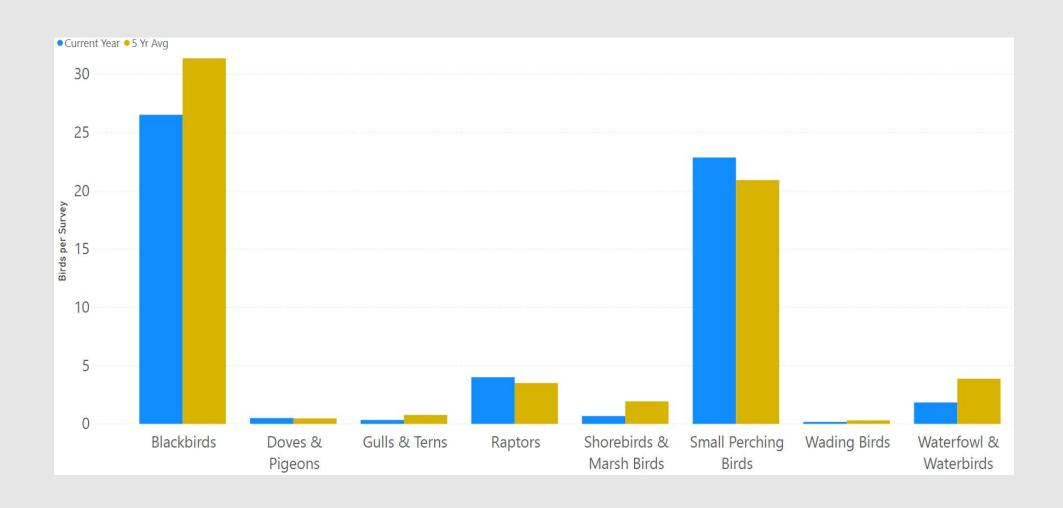


#### Average Number of Birds Observed per Survey



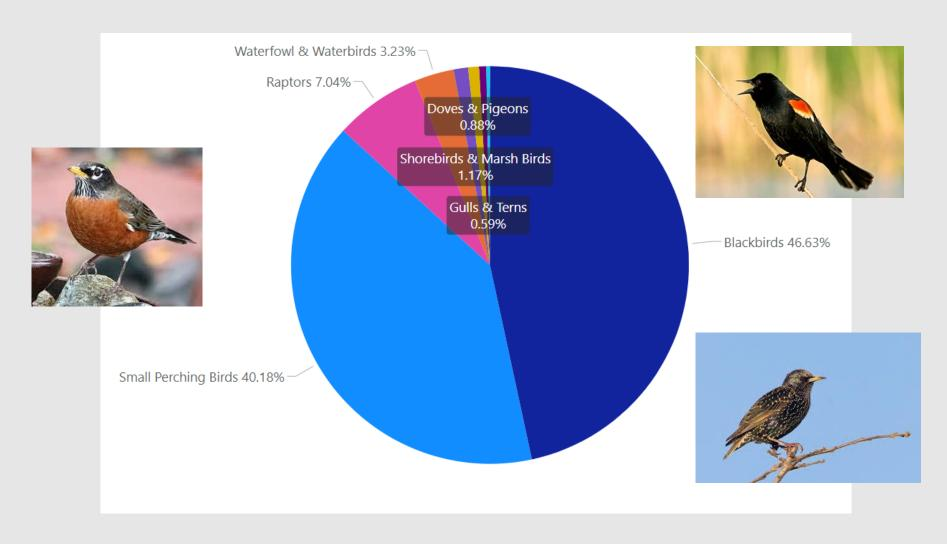


#### Average Number of Birds per Guild Observed per Survey





### **On-Airport Observations by Guild**





#### **Raptor Relocations**

Month	Species	Number trapped and relocated
January	American kestrel	1
	Red-tailed hawk	2
February	American kestrel	1
	Red-tailed hawk	1
March	American kestrel	13
	Red-tailed hawk	1
April	American kestrel	45
	Red-tailed hawk	3
YTD Total		67

TEB has surpassed 1,000 raptors relocated since the program began in 2012, more than any other PANYNJ airport!

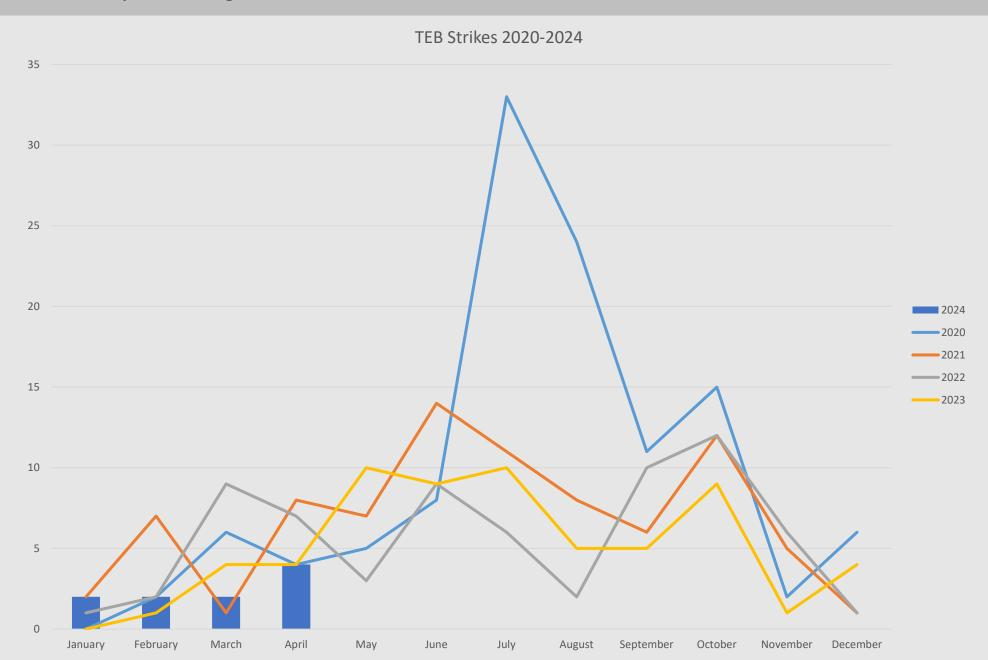


### **April Wildlife Strikes**

Species	Strikes	Comments
Barn owl	1	
European starling	2	
Tree swallow	1	
Total	4	



#### **United States Department of Agriculture**



May 2024



# TEB Noise Office Update Gabe Andino

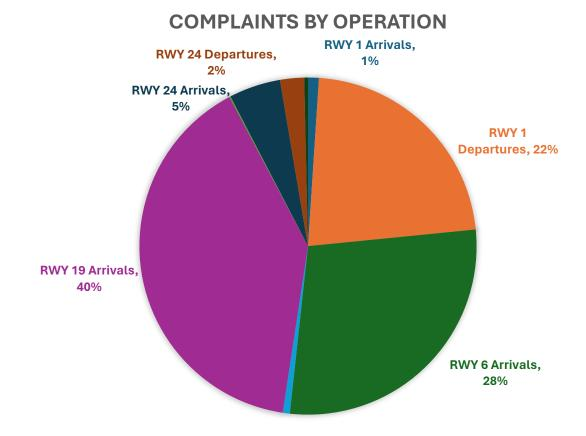
## Noise Office Update

Airport Manager's Meeting May 8, 2024



## April 2024 Noise Complaints

Top 5 Complaints by Community			
Community	Households	Primary source of complaint	
Cresskill	10	RWY 24 Arrivals	
Hackensack_	8	RWY 19 Arrivals, RWY 1 Departures	
Westwood	6	RWY 24 Arrivals	
Rutherford	5	RWY 24 Departures, RWY 6 Arrivals	
Demarest			
Tenafly	4	RWY 24 Arrivals	

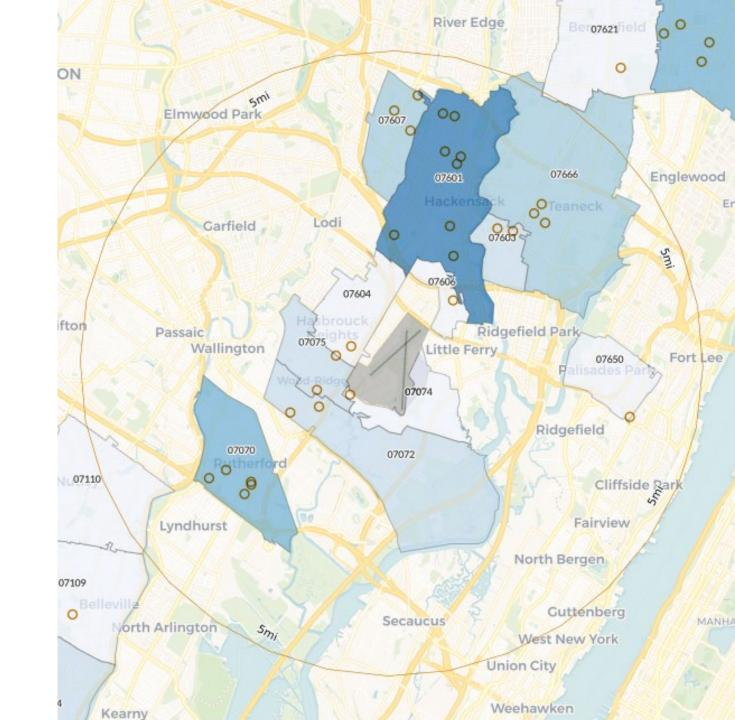


## April Complaint Locations

Complaints within a 5-mile radius of TEB

2024: 29 Households

2023: 37 Households

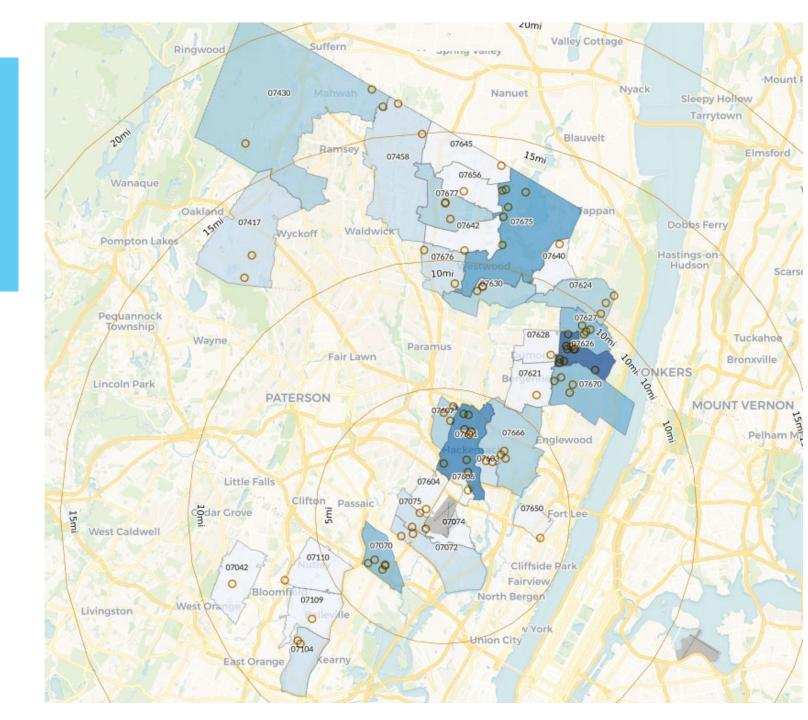


## April Complaint Locations

Complaints within a 20-mile radius of TEB

2024: 56 Households

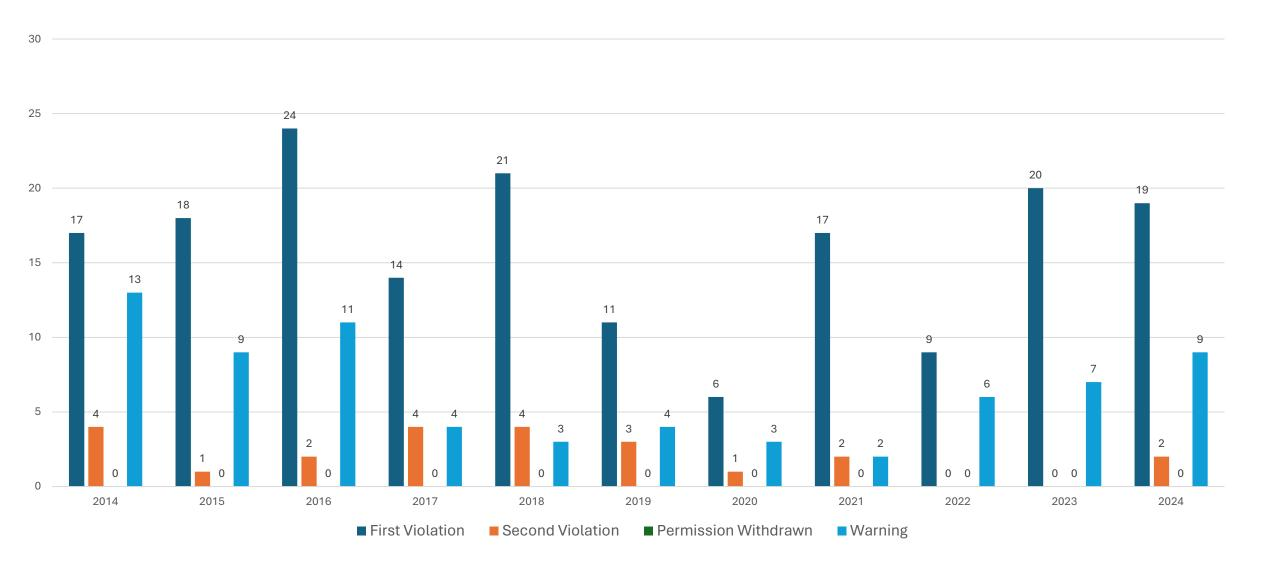
2023: 89 Households

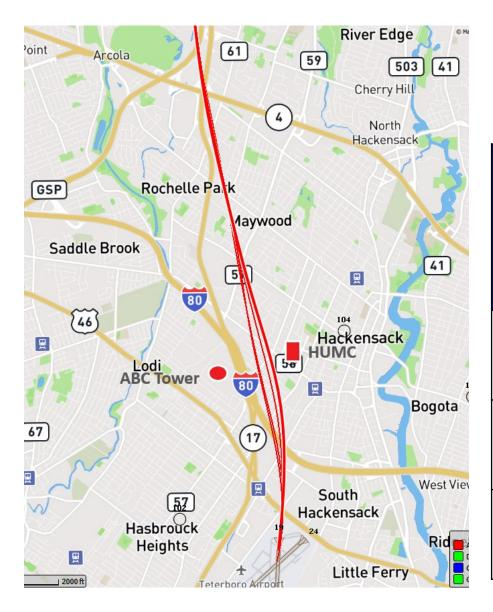


# April Noise Violations

Violation Level	April 2024	YTD 2024	April 2023	YTD 2023
First	7	19	13	20
Second	0	2	0	0
Third	0	0	0	0
Warning	3	9	0	7

## Year-to-Date Noise Violations





### Runway 19 Offset Approach

Nighttime Usage (10:00 PM – 07:00 AM)

Month	RWY 19 Arrivals (Night)	Offset Approach Arrivals (Night)	% of Offset Approach Arrivals (Night)
April 2023	443	97	21.9%
April 2024	317	81	25.6%
Last 12 Months	4,000	961	24.0%



### **OPEN DISCUSSION**

May 2024



## <u>UPCOMING MEETINGS</u>

- Manager's Meeting June 12 10:30ам Hybrid
- TEB 38th Annual Scholarship Golf Outing May 20th

## Thank You!

